HALOGEN

FREE



Vishay Semiconductors

High Speed Infrared Emitting Diode, 830 nm, GaAlAs Double Hetero



DESCRIPTION

TSHG5510 is an infrared, 830 nm emitting diode in GaAlAs double hetero (DH) technology with high radiant power and high speed, molded in a clear, untinted plastic package.

FEATURES

Package type: leaded
Package form: T-1¾
Dimensions (in mm): Ø 5
Leads with stand-off

• Peak wavelength: $\lambda_p = 830 \text{ nm}$

High reliability

· High radiant power

· High radiant intensity

• Angle of half intensity: $\varphi = \pm 38^{\circ}$

· Low forward voltage

• Suitable for high pulse current operation

• High modulation bandwidth: f_c = 24 MHz

· Good spectral matching to Si photodetectors

 Compliant to RoHS directive 2002/95/EC and in accordance to WEEE 2002/96/EC

• Halogen-free according to IEC 61249-2-21 definition

APPLICATIONS

- Infrared radiation source for operation with CMOS cameras (illumination)
- · High speed IR data transmission

PRODUCT SUMMARY					
COMPONENT	l _e (mW/sr)	φ (deg)	λ _p (nm)	t _r (ns)	
TSHG5510	32	± 38	830	15	

Note

Test conditions see table "Basic Characteristics"

ORDERING INFORMAT	G INFORMATION				
ORDERING CODE	PACKAGING	REMARKS	PACKAGE FORM		
TSHG5510	Bulk	MOQ: 4000 pcs, 4000 pcs/bulk	T-13/4		

Note

MOQ: minimum order quantity

ABSOLUTE MAXIMUM RATINGS					
PARAMETER	TEST CONDITION	SYMBOL	VALUE	UNIT	
Reverse voltage		V_{R}	5	V	
Forward current		I _F	100	mA	
Peak forward current	$t_p/T = 0.5, t_p = 100 \mu s$	I _{FM}	200	mA	
Surge forward current	t _p = 100 μs	I _{FSM}	1	Α	
Power dissipation		P _V	180	mW	
Junction temperature		Tj	100	°C	
Operating temperature range		T _{amb}	- 40 to + 85	°C	
Storage temperature range		T _{stg}	- 40 to + 100	°C	
Soldering temperature	$t \le 5$ s, 2 mm from case	T _{sd}	260	°C	
Thermal resistance junction/ambient	J-STD-051, leads 7 mm soldered on PCB	R _{thJA}	230	K/W	

Note

T_{amb} = 25 °C, unless otherwise specified

Vishay Semiconductors High Speed Infrared Emitting Diode, 830 nm, GaAlAs Double Hetero



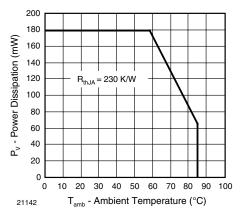


Fig. 1 - Power Dissipation Limit vs. Ambient Temperature

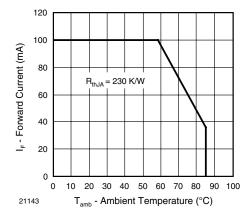


Fig. 2 - Forward Current Limit vs. Ambient Temperature

BASIC CHARACTERISTICS						
PARAMETER	TEST CONDITION	SYMBOL	MIN.	TYP.	MAX.	UNIT
	$I_F = 100 \text{ mA}, t_p = 20 \text{ ms}$	V _F	1.3	1.45	1.7	V
Forward voltage	$I_F = 450 \text{ mA}, t_p = 100 \mu \text{s}$	V _F	1.5	1.75	2.1	V
	$I_F = 1 \text{ A}, t_p = 100 \ \mu \text{s}$	V _F		2.1		V
Temperature coefficient of V _F	I _F = 1 mA	TK _{VF}		- 1.8		mV/K
Reverse current	V _R = 5 V	I _R			10	μΑ
Junction capacitance	V _R = 0 V, f = 1 MHz, E = 0	Cj		110		pF
De die aktieke weiter	$I_F = 100 \text{ mA}, t_p = 20 \text{ ms}$	l _e	18	32	54	mW/sr
Radiant intensity	$I_F = 1 \text{ A}, t_p = 100 \ \mu \text{s}$	I _e		320		mW/sr
Radiant power	$I_F = 100 \text{ mA}, t_p = 20 \text{ ms}$	фe		55		mW
Temperature coefficient of ϕ_e	I _F = 100 mA	TKφ _e		- 0.35		%/K
Angle of half intensity		φ		± 38		deg
Peak wavelength	I _F = 100 mA	λ_{p}		830		nm
Spectral bandwidth	I _F = 100 mA	Δλ		55		nm
Temperature coefficient of λ_p	I _F = 100 mA	TKλ _p		0.25		nm/K
Rise time	I _F = 100 mA	t _r		15		ns
Fall time	I _F = 100 mA	t _f		15		ns
Cut-off frequency	$I_{DC} = 70 \text{ mA}, I_{AC} = 30 \text{ mA pp}$	f _c		24		MHz

Note

 T_{amb} = 25 °C, unless otherwise specified



High Speed Infrared Emitting Diode, Vishay Semiconductors 830 nm, GaAlAs Double Hetero

BASIC CHARACTERISTICS

 T_{amb} = 25 °C, unless otherwise specified

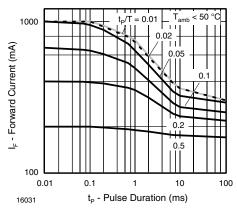


Fig. 3 - Pulse Forward Current vs. Pulse Duration

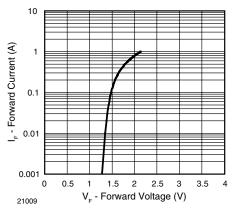


Fig. 4 - Forward Current vs. Forward Voltage

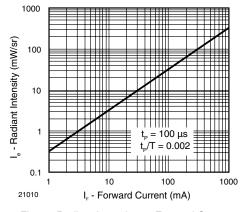


Fig. 5 - Radiant Intensity vs. Forward Current

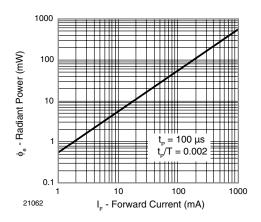


Fig. 6 - Radiant Power vs. Forward Current

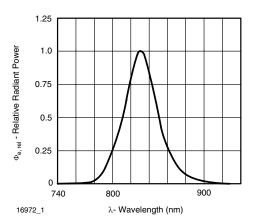


Fig. 7 - Relative Radiant Power vs. Wavelength

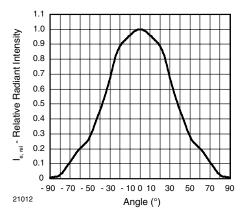
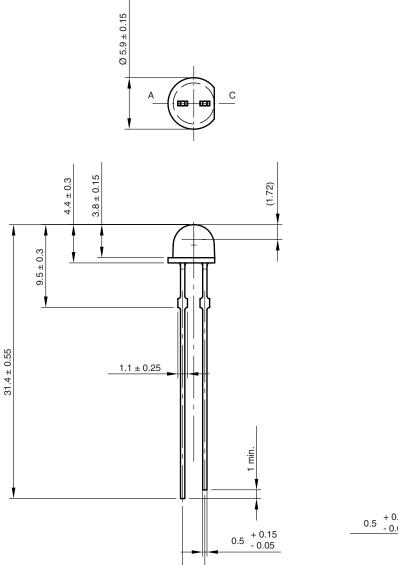


Fig. 8 - Relative Radiant Intensity vs. Angular Displacement

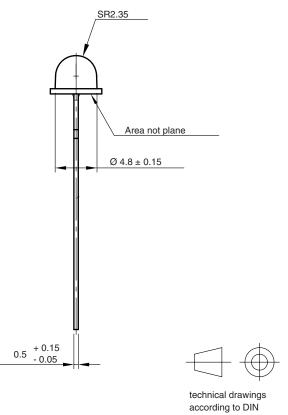
Vishay Semiconductors High Speed Infrared Emitting Diode, 830 nm, GaAlAs Double Hetero



PACKAGE DIMENSIONS in millimeters



2.54 nom.



Drawing-No.: 6.544-5390.01-4

Issue: 2; 19.05.09

20796

specifications





Vishay

Disclaimer

ALL PRODUCT, PRODUCT SPECIFICATIONS AND DATA ARE SUBJECT TO CHANGE WITHOUT NOTICE TO IMPROVE RELIABILITY, FUNCTION OR DESIGN OR OTHERWISE.

Vishay Intertechnology, Inc., its affiliates, agents, and employees, and all persons acting on its or their behalf (collectively, "Vishay"), disclaim any and all liability for any errors, inaccuracies or incompleteness contained in any datasheet or in any other disclosure relating to any product.

Vishay makes no warranty, representation or guarantee regarding the suitability of the products for any particular purpose or the continuing production of any product. To the maximum extent permitted by applicable law, Vishay disclaims (i) any and all liability arising out of the application or use of any product, (ii) any and all liability, including without limitation special, consequential or incidental damages, and (iii) any and all implied warranties, including warranties of fitness for particular purpose, non-infringement and merchantability.

Statements regarding the suitability of products for certain types of applications are based on Vishay's knowledge of typical requirements that are often placed on Vishay products in generic applications. Such statements are not binding statements about the suitability of products for a particular application. It is the customer's responsibility to validate that a particular product with the properties described in the product specification is suitable for use in a particular application. Parameters provided in datasheets and/or specifications may vary in different applications and performance may vary over time. All operating parameters, including typical parameters, must be validated for each customer application by the customer's technical experts. Product specifications do not expand or otherwise modify Vishay's terms and conditions of purchase, including but not limited to the warranty expressed therein.

Except as expressly indicated in writing, Vishay products are not designed for use in medical, life-saving, or life-sustaining applications or for any other application in which the failure of the Vishay product could result in personal injury or death. Customers using or selling Vishay products not expressly indicated for use in such applications do so at their own risk and agree to fully indemnify and hold Vishay and its distributors harmless from and against any and all claims, liabilities, expenses and damages arising or resulting in connection with such use or sale, including attorneys fees, even if such claim alleges that Vishay or its distributor was negligent regarding the design or manufacture of the part. Please contact authorized Vishay personnel to obtain written terms and conditions regarding products designed for such applications.

No license, express or implied, by estoppel or otherwise, to any intellectual property rights is granted by this document or by any conduct of Vishay. Product names and markings noted herein may be trademarks of their respective owners.

Document Number: 91000 www.vishay.com